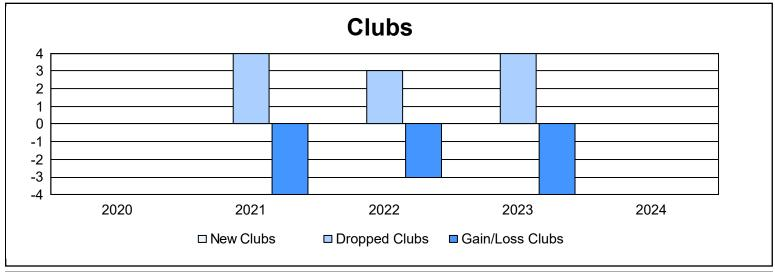
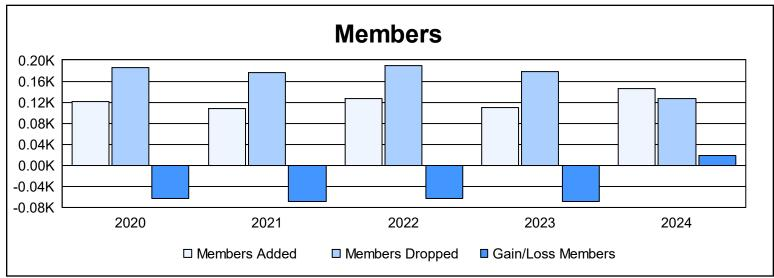
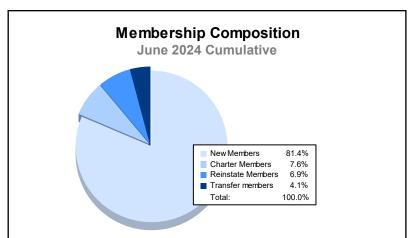
District 2 T2

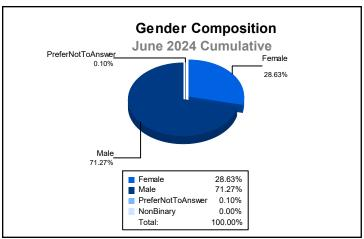
As of June 2024 Cumulative

Year	New Clubs	Dropped Clubs	Gain/ Loss Clubs	New Members	Charter Members	Reinstate Members	Transfer Members	Total Member Added	Total Members Dropped	Gain/ Loss Members
2019-2020	0	0	0	111	0	3	8	122	186	-64
2020-2021	0	4	-4	94	2	1	11	108	176	-68
2021-2022	0	3	-3	124	0	2	1	127	190	-63
2022-2023	0	4	-4	91	0	3	16	110	178	-68
2023-2024	0	0	0	118	11	10	6	145	126	19
Average	0	2	-2	108	3	4	8	122	171	-49









MBR0065 Page 2 of 2 8/14/2024 5:23:00PM